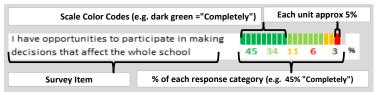
### **HOW TO READ THIS REPORT**



#### MEASURE SCORES

# • Scores are calculated by aggregating the response items in that measure, giving more weight to those reponse items that are harder to agree with.

 Because schools are compared to other schools in the district, performance may be labeled "weak" despite having a majority of positive responses to individual items.




0-19 VERY WEAK

#### **RESPONSE RATE**

# My School's Response Rate > 75%

- Results not reported for schools with a response rate less than 30%.
- Response rate estimated by dividing the school's April 2015 enrollment by total number of children parents report having at the school.

# **SURVEYED PARENT RACE**



#### SCHOOL RECOMMENDATION

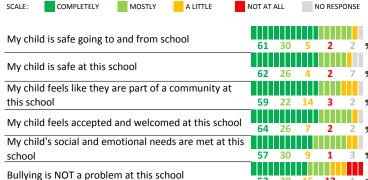
How likely are parents to recommend this school, on a scale of 1 to 10?

My School's Average Score

7.8

#### **SCHOOL SAFETY**

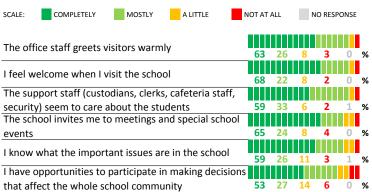
How much do you agree with the following statements about your child's school?



# **SCHOOL COMMUNITY**

My School's Score	65	STRONG
-------------------	----	--------

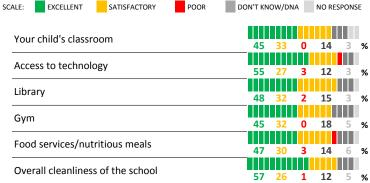
How much do you agree with the following statements about your child's school?





My School's Score	72	STRONG
-------------------	----	--------

How would you rate the quality of the following facilities at your school?



# **PARENT-TEACHER PARTNERSHIP**

My School's Score	74	STRONG
-------------------	----	--------

How much do you agree with the following statements about your child's							
NO	T AT	ALL	N	O RESP	ONSE		
_	74	20	4	1	1	%	
hild							
_	74	20	5	0	0	%	
st in							
_	69	26	3	2	0	%	
	74	21	5	0	1	%	ľ
	70	26	3	0	1	%	
cause							S
	63	31	4	2	0	%	
ing							١
	61	26	8	4	2	%	(
s my			Ш				1
	66	21	9	3	1	%	
	hild st in sause sing s my	74 hild 74 st in 69 74 70 rause 63 ing 61	74 20 hild 74 20 st in 69 26 74 21 70 26 rause 63 31 ing 61 26 s my	74 20 4 hild 74 20 5 st in 69 26 3 74 21 5 70 26 3 rause 63 31 4 ing 61 26 8 s my	74 20 4 1 hild 74 20 5 0 st in 69 26 3 2 74 21 5 0 70 26 3 0 rause 63 31 4 2 ing 61 26 8 4 s my	74 20 4 1 1 hild 74 20 5 0 0 st in 69 26 3 2 0 74 21 5 0 1  70 26 3 0 1  rause 63 31 4 2 0 ing 61 26 8 4 2 s my	NOT AT ALL NO RESPONSE  74 20 4 1 1 %  hild 74 20 5 0 0 %  st in 69 26 3 2 0 %  74 21 5 0 1 %  rause 63 31 4 2 0 %  ing 61 26 8 4 2 %  s my

# **ADDITIONAL ITEMS**

609705

How much do you agree with the following statements?

SCALE: COMPLETELY MOSTLY A LITTLE	NOT AT ALL	NO RESPONSE
I'm happy with my child's summer learning		
opportunities.	58 30 8	<b>2</b> 2 %
I feel like grading practices in this school are fair		
	63 23 9	<b>2</b> 3 %
The children at this school respect the school staff		
The children at this school respect the school stair	<b>51</b> 29 <b>1</b>	<mark>7 2</mark> 2 %

Network - Network 13



support my child in school

Office of Accountability

School ID -

23

November 2015